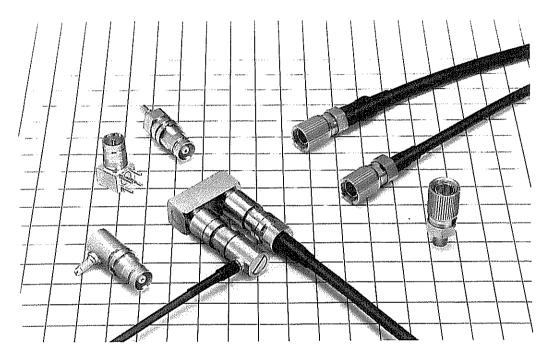


MODEL IEC169-13 1.6/5.6 COAXIAL CONNECTORS

Overview

The MRF1.6/5.6 series coaxial connectors comply with the IEC 169-13 1.6/5.6, and are compatible with three types of mating systems with a characteristic impedance of 75 Ω . These connectors are widely used mainly for transmission and switching equipment.

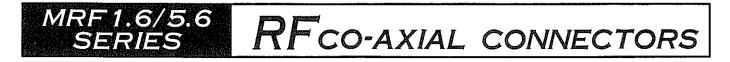


Features

- (1) Complies with IEC 169-13.
- (2) Compatible with three types of mating systems according to applications.
 The jack can be used for three types of mating systems.
 < (mating systems) > : A : Screw coupling B : Push-on C : Plug-in (A : Standard).
- (3) Suitable for small cables of 3C-2W or less.
- (4) Reduced in diameter to 70% of the BNC series.

Applications

Transmission and switching equipment, electronic measuring instruments, communications equipment, video equipment, and controllers.



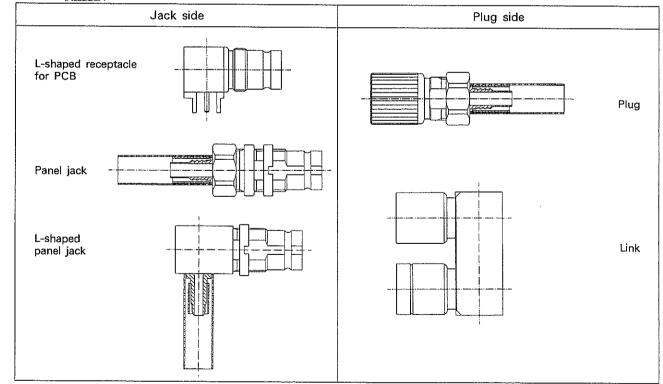
Material/Finish

Part	Material	Finish
Armor (shell)	Brass	Nickel -plated Silver-plated
Center contact (male)	Brass	Gold-plated
Center contact (female)	Beryllium copper	Gold-plated
Outer contact (male)	Phosphor bronze	Gold-plated
Outer contact (female)	Brass	Gold-plated
Insulation	Tetrafluoride resin	_
Crimp sleeve	Copper	Nickel -plated
Heat shrinkable tube	Polyolefin	

Performance

ltem	Standard		
Contact resistanee	$4m\Omega$ (center), $2m\Omega$ (outer) or less at 1 ADC		
Insulation resistance	1,000MΩ or higher at 50 0VDC		
Withstand voltage	1,000 VAC for 1 min.		
Characteristic impedance	75Ω		
VSWR	1.2 or less at DC-500MHz		

Schematic

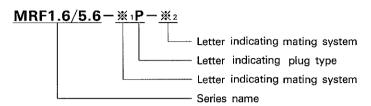




Mating system identification

The Mating system is identified by the alphabetic characters preceding the letters indicating the type of a plug part number.

<Plug part number identification>



<Letters indicating mating system> A or none:Screw coupling,

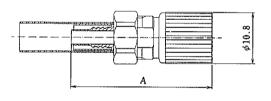
B : Push-on

C : Plug-in

Plug

			· · · · · · · · · · · · · · · · · · ·	<u> </u>
HRS No.	Part No.	Applicable cable	Connecting tool	Dimension"A"
CL313-0329-7-40	MRF(1.6/5.6)-P-3C(40)	3C-2V, 3C-2WS	HT303/MRF(1.6/5.6)-T-1	26.2
CL313-0393-6-40	MRF1.6/5.6-AP-2.5C(40)	2.5C-2V	HT303/HRM-T-4(58A/U hole)	30
CL313-0397-7-40	MRF1.6/5.6-AP-59U(40)	RG-59/U	HT303/MRF(1.6/5.6)-T-1	26.2

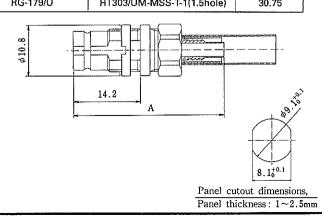


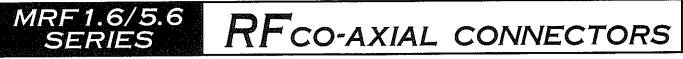


Panel jack

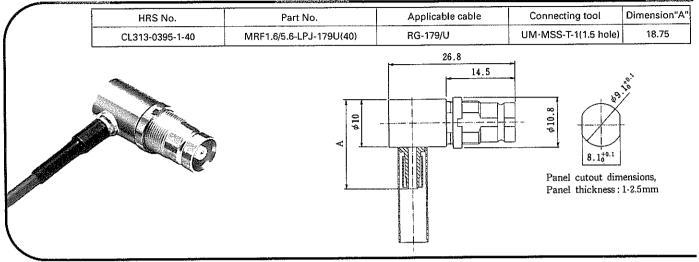
HRS No.	Part No.	Applicable cable	Connecting tool	Dimension"A"
CL313-0394-9-40	MRF1.6/5.6-PJ-2.5C(40)	2.5C-2V	HT303/HRM-T-4(58A/U hole)	32
CL313-0398-0-40	MRF1.6/5.6-PJ-59U(40)	RG-59U	HT303/MRF(1.6/5.6)T-1	28.2
CL313-0399-2-40	MRF1.6/5.6-PJ-179U(40)	RG-179/U	HT303/UM-MSS-T-1(1.5hole)	30.75







L-shaped panel jack



L-shaped receptacle for PCB

