



Models Available

Features/Benefits

- Reliable contact design ensures long electrical life
- Ratings up to 3 AMPS
- Epoxy terminal-seal compatible with bottom wash cleaning
- RoHS compliant

Typical Applications

- Test & measurement equipment
- Computers & peripherals
- Telecommunications & networking equipment

Specifications

CONTACT RATING: B contact material: 0.4 VA max. @ 20 V AC or DC max. Q contact material (TS01 Model): 3 AMPS @ 120 V AC ACTUATOR: Nylon, black standard. or 28 V DC; (TS02, TS03 Models): 1 AMP @ 120 V AC or 28 V DC. See page I-10 for additional ratings.

ELECTRICAL LIFE:

TS01 MODELS: 60,000 make-and-break cycles at full load. TS02, TS03 MODELS: 30,000 cycles.

CONTACT RESISTANCE: Below 20 m Ω typ. initial @

2-4 V DC, 100 mA, for both silver and gold plated contacts.

INSULATION RESISTANCE: $10^9 \ \Omega$ min.

DIELECTRIC STRENGTH: 1,000 Vrms min. @ sea level.

OPERATING TEMPERATURE: -30°C to 85°C

SOLDERABILITY: Per MIL-STD-202F method 208D, or EIA RS-186E method 9 (1 hour steam aging).

Materials

CASE: Glass filled nylon 4/6, flame retardant, heat stabilized.

HOUSING: Stainless steel or stainless steel, nickel plated.

END CONTACTS: B contact material: Copper alloy, with gold plate over nickel plate. Q contact material: Coin silver, silver plated. See page I-10 for additional contact materials.

CENTER CONTACT & ALL TERMINALS: B contact material: Copper alloy, with gold plate over nickel plate. Q contact material: Copper alloy, silver plated. See page I-10 for additional contact materials.

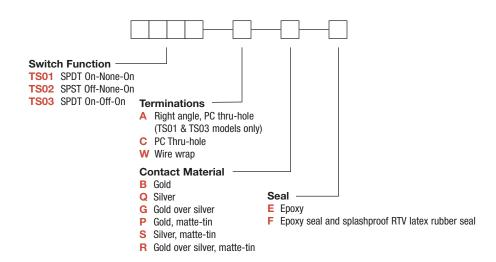
TERMINAL SEAL: Epoxy. Refer to Soldering and Cleaning in Technical Data chapter.

NOTE: Any models supplied with Q, B, G, P, S or R contact material are RoHS compliant.

NOTE: Specifications and materials listed above are for switches with standard options. For information on specific and custom switches, consult Customer Service Center.

Build-A-Switch

To order, simply select desired option from each category and place in the appropriate box. Available options are shown and described on pages I-9 and I-10. For additional options not shown in catalog, consult Customer Service Center. All models have epoxy terminal seal and are compatible with all "bottom-wash" PCB cleaning methods.





Terminal Nos. For Reference Only

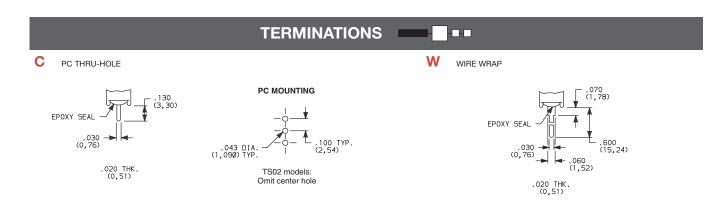
		11			11				
	SWITCH FUNCTION			CONNECTED TERMINALS					
		POS. 1	POS. 2	POS. 3	POS. 1	POS. 2	POS. 3		
NO. POLES	MODEL NO.	C&K ma	arking on oppo	psite side	- C8	K marking on oppos	site side		SCHEMATIC
	TS01	ON	NONE	ON	1-2	OPEN	2-3		P2 (COMM)
SP	TS03	ON	OFF	ON		0. 2.1	2.0	SPDT	1 ♥ ●3
	TS02	OFF	NONE	ON	OPEN	N/A	3-1	SPST	1 • • 3
SPDT .122346040 TYP. (3,10) - (1,02) - EPOXY SEAL .030 TYP (2,08) - (2,08) - (3,00) - (3,0									
		.120 (3,05) TOTAL TRAVEL		. 400 10, 16)	P05. 3		.030 .030	₩ 50 0 3	TS02 models: Omit center terminal

SWITCH FUNCTION

All models c Nus with all options when ordered with G, Q, R or S contact material.

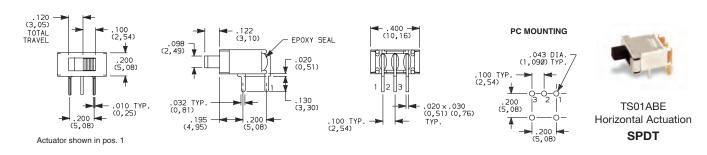
TS02 model not available with A terminations.

Part number shown: TS01CBE

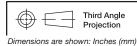


SPDT and SPST SPDT and SPST

A RIGHT ANGLE, PC THRU-HOLE



Not available with TS02 model.



Dimensions are shown: Inches (mm) Specifications and dimensions subject to change







OPTION CODE	CONTACT MATERIAL	TERMINAL PLATING	RATINGS					
В	GOLD ¹	GOLD ³	LOW LEVEL/DRY	0.4 VA MAX. @ 20 V AC OR DC MAX.				
P	GOLD	MATTE-TIN ⁶						
Q		SILVER 5		TS01 MODELS: 3 AMPS @ 120 V AC OR 28 V DC.				
S	SILVER ^{4,5}	MATTE-TIN ⁶	POWER	TS02, TS03 MODELS: 1 AMP @ 120 V AC OR 28 V DC.				
G	GOLD OVER	GOLD ³ MATTE-TIN ⁶	LOW LEVEL/DRY CIRCUIT OR POWER	TS01 MODELS: 0.4 VA MAX @20 V AC OR DC MAX. OR 3 AMPS @ 120 V AC OR 28 V DC. TS02, TS03 MODELS: 0.4 VA MAX @ 20 V AC OR DC MAX. OR 1 AMP @ 120 V AC OR 28 V DC.				
R	SILVER ^{2,3}							

^{*} Note: See Technical Data section of this catalog for RoHS compliant and compatible definitions and specifications.

- $^{\rm 1}$ CONTACTS & TERMINALS: Copper alloy, with gold plate over nickel plate.
- ² END CONTACTS: Coin silver, with gold plate over nickel plate.
- ³ CENTER CONTACTS & ALL TERMINALS: Copper alloy, with gold plate over nickel plate.
- ⁴ END CONTACTS: Coin silver, silver plated.
- ⁵ CENTER CONTACT & ALL TERMINALS: Copper alloy, silver plated.
- ⁶ TERMINALS: Copper alloy, with matte-tin over nickel plate

- All models call with all options when ordered with G, S or R contact material.
- B contact material standard with A and W terminations.
- Q contact material standard with C terminations.

NOTE: Any models supplied with Q, B, G, P, S or R contact material are RoHS compliant.

SEAL

E EPOXY SEAL

EPOXY SEAL AND SPLASHPROOF RTV LATEX RUBBER SEAL



NOTE: RTV latex rubber seal peels off easily after installation. Epoxy terminal seal standard. Not available with A termination.



