# 12.5 ±0.1





**SCHEMATIC** 

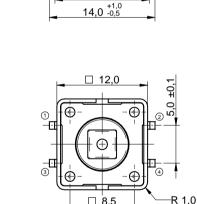


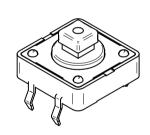
□ 3,8 ±0,1

□ 3.0 ±0.1

P.C.B. MOUNTING PLAN



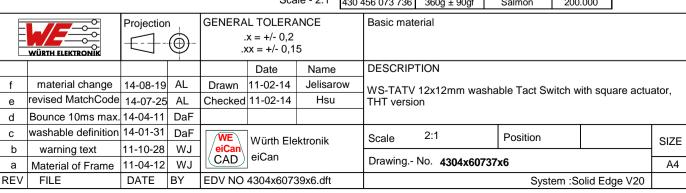




This electronic component is designed and developed with the intention for use in general electronics equipments.

Before incorporating the components into any equipments in the field such as aerospace, aviation, nuclear control, submarine, transportation, (automotive control, train control, ship control), transportation signal, disaster prevention, medical, public information network etc. where higher safety and reliability are especially required or if there is possibility of direct damage or injury to human body, Wurth Elektronik must be asked for a written approval.

In addition, even electronic component in general electronic equipments, when used in electrical circuits that require high safety, reliability functions or performance, the sufficient reliability evaluation-check for the safety must be performed before by the user before usage.



### TECHNICAL CHARACTERISTICS

## **SPECIFICATION**

>Rating: 50mA. 12VDC

>Contact Resistance:

Initial: 100mOHM max. After Life Test: 20HM max >Insulation Resistance: min. 100MOHM at 500VDC >Dielectric Strength: 250VAC for 1 minute >Stroke:  $0.3 + 0.1 \, \text{mm}$ >Bounce: 10ms max.

# MATERIAL

>Cover: Stainless Steel LCP UL 94V-0 >Stem:

>Frame: PA9T UL 94V-0, color Black >Contact: Stainless Steel with silver >Terminal: copper alloy with silver plating

>Tape: Polyimide tape

## SOLDERING INFORMATION

>Terminal in THT version

>Wave soldering 260°C 10 sec. max.

>Hand soldering under 350°C for 3 sec. max

### WASHABLE DEFINITION

Please do not submerse washable products into water or cleaning agents or put them in locations exposed to water or liquids completely. When cleaning by hand (brushing), please do not use excessive force on our switch to avoid malfunction afterwards, because you could deform function relevant areas or you could damage sealing functions. Do not clean washable series immediately after soldering. The cleaning agent may be absorbed into the switch through respiration while the switch cools.

### **ENVIRONMENTAL**

>Storage condition: -40°C ~ +85°C >Operation condition: -40°C ~ +85°C >Compliance: Lead Free, ROHS, Reach

# PACKAGING INFORMATION

# >Bulk

PN	Force	Color of Stem	Life cycle
430 476 073 716	160g ± 50gf	Black	500.000
430 466 073 726	260g ± 70gf	White	300.000
430 456 073 736	360g ± 90gf	Salmon	200.000

Scale - 2:1