

# SAW filters for infrastructure systems

### Series/Type: B3606

The following products presented in this data sheet are being withdrawn.

Ordering Code	Substitute Product		Deadline Last Orders	Last Shipments
B39141B3606Z510	B39141B5211Z510	2011-04-01	2011-06-30	2011-09-30

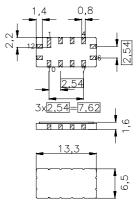
For further information please contact your nearest EPCOS sales office, which will also support you in selecting a suitable substitute. The addresses of our worldwide sales network are presented at www.epcos.com/sales.

© EPCOS AG 2015. Reproduction, publication and dissemination of this publication, enclosures hereto and the information contained therein without EPCOS' prior express consent is prohibited.

EPCOS AG is a TDK Group Company.

SAW Components	B3606
Low-Loss Filter	140,00 MHz
Data Sheet	

#### Ceramic package QCC 12



#### Dimensions in mm, approx. weight 0,4 g

#### **Pin configuration**

Features

Terminals

Gold plated

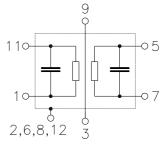
• High performance IF bandpass filter

• Hermetically sealed ceramic package

• Constant group delay

11	Input or balanced input
1	Input - ground or balanced input
5	Output or balanced output
7	Output - ground or bal. output
2, 6, 8, 12	Case ground
3, 4, 9, 10	Ground

Note: Input and output port can be mixed up

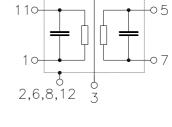


Туре	Ordering code	Marking and Package according to	Packing according to
B3606	B39141-B3606-Z510	C61157-A7-A55	F61074-V8026-Z000

Electrostatic Sensitive Device (ESD)

#### **Maximum ratings**

Operable temperature range	Т	- 40/+ 85	°C	
Storage temperature range	T <sub>stg</sub>	- 55/+ 125	°C	
DC voltage	V <sub>DC</sub>	0	V	
Source power	Ps	10	dBm	source impedance 50 $\Omega$



2

ppm/K

\_\_\_\_

		_	_				33606
Low-Loss Filter						140,00	) MHz
Data Sheet							
Characteristics							
Operating temperature: Terminating source impeda Terminating load impedand TTI=Triple transit signal in	ce:	Z <sub>S</sub> = Z <sub>L</sub> =	50 Ω 50 Ω	85°C and match and match nal exclude	ning circuit		
				min.	typ.	max.	
Center frequency			f <sub>C</sub>	139,75	140,00	140,25	MHz
Center between 6dB point nsertion attenuation at for			$\alpha_{\rm C}$	_	11,0	13,0	dB
Amplitude ripple (TTI, p-p 13	o) 0,0 150,0	MHz	Δα	_	0,6	0,9	dB
Pass bandwidth	$lpha_{ m rel}$ $\leq$ 3 dB	5	B <sub>3dB</sub>	_	25,5	_	MHz
			A (2)				
Phase ripple (TTE, p-p)	0,0 150,0	MHz	Δφ	_	8,0	9,5	•
	1,0 149,0	MHz		—	6,0	7,0	•
Relative attenuation (rela	tive to $\alpha_{\alpha}$ )		$\alpha_{rel}$				
	0,0 108,0	MHz	- Tel	40,0	50,0	_	dB
10	8,0 116,0	MHz		40,0	48,0	_	dB
11	6,0 121,5	MHz		40,0	44,0	_	dB
15	8,5 164,0	MHz		37,0	40,0	—	dB
16	4,0 172,0	MHz		39,0	42,0	—	dB
17	2,0 180,0	MHz		40,0	47,0	—	dB
Reflected wave signal su	ppression						
0,72 μs 0,62 μs before n	nain pulse			45,0	50,0	—	dB
Reflected wave signal su							
0,62 μs 2,88 μs after ma	in pulse			33,0	37,0	_	dB
Group delay at $f_{\rm C}$			τ <sub>C</sub>	0,71	0,72	0,73	μs
Group delay ripple (TTE,	(q-q		Δτ				

\_\_\_\_

- 87

TC<sub>f</sub>

Temperature coefficient of frequency

B3606

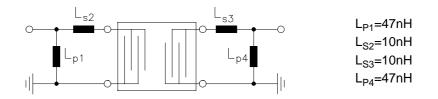
140,00 MHz

SAW Components

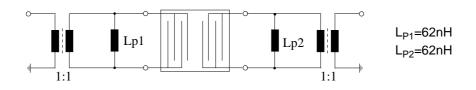
Low-Loss Filter

Data Sheet

Matching circuit: unbalanced - unbalanced



Matching circuit: balanced - balanced



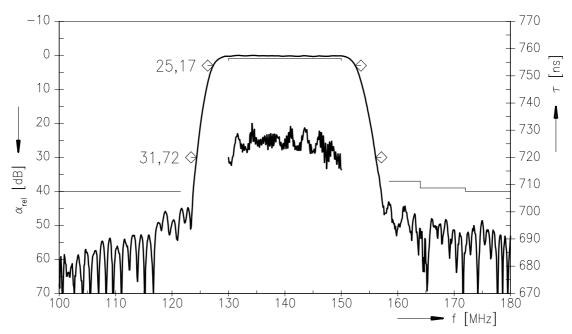
Note: Component values depend on PCB layout.

### **⇔TDK**

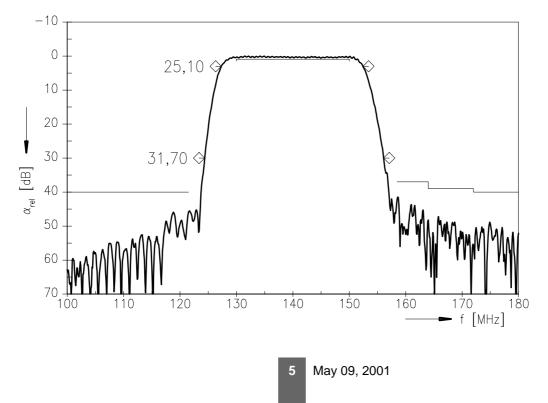
SAW Components	B3606
Low-Loss Filter	140,00 MHz

#### Data Sheet

Normalized frequency response (Triple transit signal excluded)



#### Normalized frequency response (Triple transit signal included)

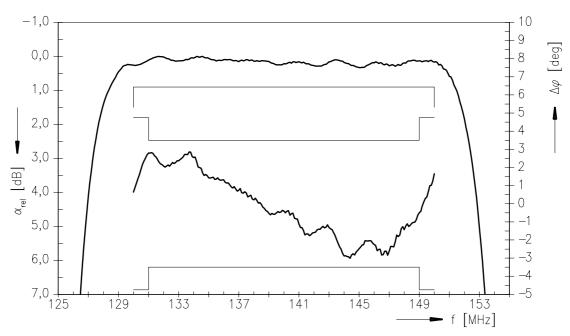


### **☆TDK**

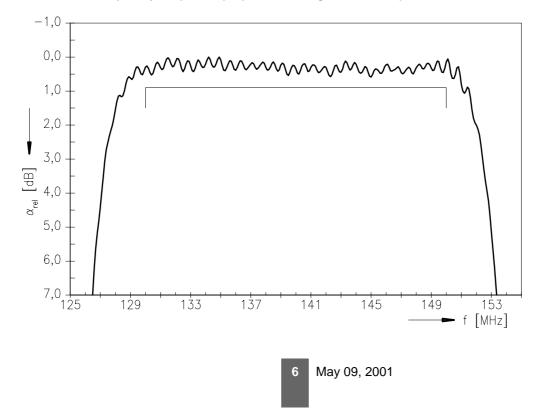
SAW Components	B3606
Low-Loss Filter	140,00 MHz

#### Data Sheet

Normalized frequency response (Triple transit signal excluded)



#### Normalized frequency response (Triple transit signal included)

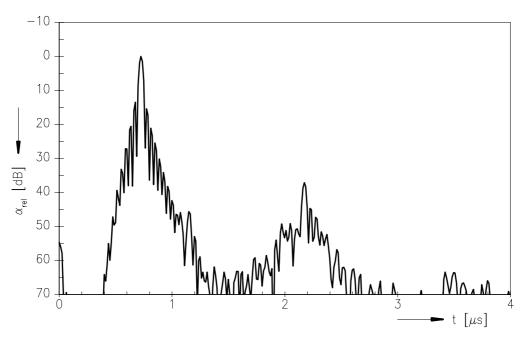


### **☆TDK**

SAW Components	B3606
Low-Loss Filter	140,00 MHz

#### Data Sheet

### Normalized time response



7

### **☆TDK**

SAW Components	B3606
Low-Loss Filter	140,00 MHz
Data Sheet	

Attachment

1) Pyroelectric pulse amplitude < 50 mV.

SAW Components	B3606
Low-Loss Filter	140,00 MHz
Data Sheet	

Published by EPCOS AG Surface Acoustic Wave Components Division, SAW MC IS PD P.O. Box 80 17 09, D-81617 München

© EPCOS AG 2001. All Rights Reserved.

As far as patents or other rights of third parties are concerned, liability is only assumed for components per se, not for applications, processes and circuits implemented within components or assemblies.

The information describes the type of component and shall not be considered as assured characteristics.

Terms of delivery and rights to change design reserved.

For questions on technology, prices and delivery please contact the sales offices of EPCOS AG or the international representatives.

Due to technical requirements components may contain dangerous substances. For information on the type in question please also contact one of our sales offices.

