

RF360 Europe GmbH

A Qualcomm – TDK Joint Venture

SAW Components

SAW Rx Filter

TETRA

Series/type:B5048Ordering code:B39421B5048Z810

Date: December 20, 2006 Version: 2.0

RF360 products mentioned within this document are offered by RF360 Europe GmbH and other subsidiaries of RF360 Holdings Singapore Pte. Ltd. (collectively, the "RF360 Subsidiaries"). RF360 Holdings Singapore Pte. Ltd. is a joint venture of Qualcomm Global Trading Pte. Ltd. and EPCOS AG. References in this documentation to EPCOS AG should properly reference, and shall be read to reference, the RF360 Subsidiaries.

RF360 Europe GmbH, Anzinger Str. 13, München, Germany

© 2016 RF360 Europe GmbH and/or its affiliated companies. All rights reserved.

These materials, including the information contained herein, may be used only for informational purposes by the customer. The RF360 Subsidiaries assume no responsibility for errors or omissions in these materials or the information contained herein. The RF360 Subsidiaries reserve the right to make changes to the product(s) or information contained herein without notice. The materials and information are provided on an AS IS basis, and the RF360 Subsidiaries assume no liability and make no warranty or representation, either expressed or implied, with respect to the materials, or any output or results based on the use, application, or evaluation of such materials, including, without limitation, with respect to the non-infringement of trademarks, patents, copyrights or any other intellectual property rights or other rights of third parties.

No use of this documentation or any information contained herein grants any license, whether express, implied, by estoppel or otherwise, to any intellectual property rights, including, without limitation, to any patents owned by QUALCOMM Incorporated or any of its subsidiaries.

Not to be used, copied, reproduced, or modified in whole or in part, nor its contents revealed in any manner to others without the express written permission of RF360 Europe GmbH.

Qualcomm and Qualcomm RF360 are trademarks of Qualcomm Incorporated, registered in the United States and other countries. RF360 is a trademark of Qualcomm Incorporated. Other product and brand names may be trademarks or registered trademarks of their respective owners.

This technical data may be subject to U.S. and international export, re-export, or transfer ("export") laws. Diversion contrary to U.S. and international law is strictly prohibited.



SAW Components

SAW Rx Filter

Series/type: Ordering code:

Date: Version: B5048 B39421B5048Z810

December 20, 2006 2.0

© EPCOS AG 2015. Reproduction, publication and dissemination of this publication, enclosures hereto and the information contained therein without EPCOS' prior express consent is prohibited.

EPCOS AG is a TDK Group Company.

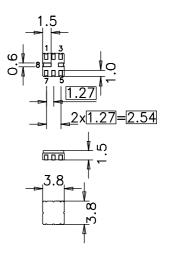
SAW Components	B5048
SAW Rx Filter	420.0 MHz
Data Sheet	
Application	

- Low-loss filter for TETRA
- Usable passband 20 MHz
- Unbalanced to balanced operation
- No matching required
- Filter impedance 50 Ω



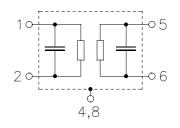
Features

- Package size 3.8 x 3.8 x 1.5 mm³
- Package code QCC8B
- Approx. weight 0.07 g
- Ceramic package for Surface Mount Technology (SMT)
- RoHS compliant
- Ni, gold-plated
- Electrostatic Sensitive Device (ESD)



Pin configuration

- 5 Input
- Output balanced 1
- Output balanced 2
- 3,6,7 To be grounded
- **4**,8 Case ground



Please read cautions and warnings and important notes at the end of this document.

December 20, 2006

2

Data Sheet Characteristics Temperature rang									420
Femperature rang					SM				
	e for s	spe	cification:		Т =	-30 to +7	0°C		
Terminating sourc	e imp	eda	ince:		Z _S = 5	50 Ω			
Ferminating load i	imped	anc	e:		Z _L = \$	50 Ω (bala	anced)		
						min.	typ.	max.	
							@ 25 °C		
Center frequenc	ÿ				f _C	_	420.0	—	MHz
Maximum insert	ion at	ten	uation		α_{max}				
4	10.0		430.0	MHz	Шах	_	3.2	4.5 ¹⁾	dB
	<i>,</i> , , ,								
			430.0	MHz	Δα				
4	10.0		430.0				0.9	2.5 ²⁾	dB
Input VSWR									
•	10.0		430.0	MHz		_	2.0	2.3	
	10.0		430.0	MHz			2.1	2.3	
4	10.0		430.0			_	2.1	2.3	
Attenuation					α				
	0.0		330.0	MHz		37	42	—	dB
3	30.0		355.0	MHz		31	34		dB
	55.0		400.0	MHz		13	17	—	dB
	40.0		-	MHz		15	18		dB
4	74.0		491.0	MHz		26	32		dB
4	91.0			MHz		28	33		dB
-	72.0			MHz		36	40	—	dB
			1392.0	MHz		28	32	—	dB
			1616.0	MHz		24	28	—	dB
16	16.0		2046.0	MHz		18	23	—	dB
Temperature co	efficie	ento	of freque	ncv	TC _f		-70	_	ppm/K

¹⁾ 3.5 dB at 25 °C.
²⁾ 1.5 dB at 25 °C.

Please read *cautions and warnings and important notes* at the end of this document.

☆TDK

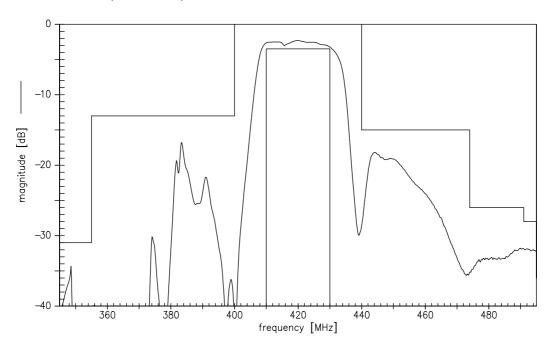
SAW Components				B5048
SAW Rx Filter				420.0 MHz
Data Sheet		SM		
Maximum ratings				
Operable temperature range	Т	-40 / +85	°C	
Storage temperature range	T _{stg}	-40 / +85	°C	
DC voltage	V _{DC}	5	V	
ESD voltage	V _{ESD}	100 ¹⁾	V	machine model, 10 pulses
Input Power at				
410.0 430.0 MHz	P _{IN}	15	dBm	continuous wave

¹⁾ acc. to JESD22-A115A (machine model), 10 negative & 10 positive pulses.

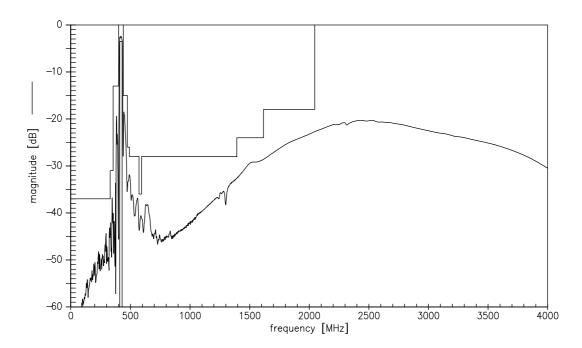
4



Transfer function (narrowband)



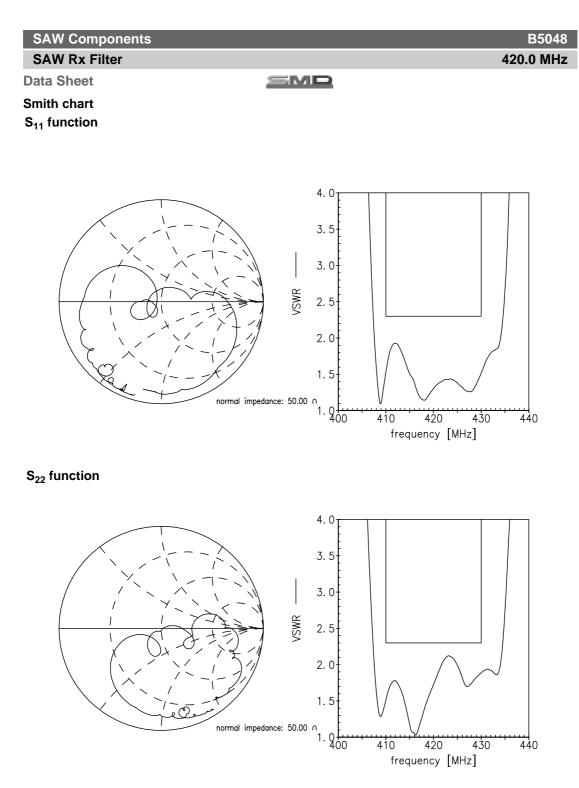
Transfer function (wideband)



5

Please read *cautions and warnings and important notes* at the end of this document.

December 20, 2006



Please read *cautions and warnings and important notes* at the end of this document.

December 20, 2006

6

SAW Components

SAW Rx Filter

B5048 420.0 MHz

Data Sheet

References

Туре	B5048
Ordering code	B39421B5048Z810
Marking and package	C61157-A7-A46
Packaging	F61074-V8167-Z000
Date codes	L_1126
S-parameters	B5048_NB.s3p B5048_WB.s3p
Soldering profile	S_6001
RoHS compatible	defined as compatible with the following documents: "DIRECTIVE 2002/95/EC OF THE EUROPEAN PARLIAMENT AND OF THE COUNCIL of 27 January 2003 on the restriction of the use of certain hazardous substances in electrical and electronic equipment. 2005/618/EC from April 18th, 2005, amending Directive 2002/95/EC of the European Parliament and of the Council for the purposes of establishing the maxi- mum concentration values for certain hazardous substances in electrical and electronic equipment."

For further information please contact your local EPCOS sales office or visit our webpage at www.epcos.com .

Published by EPCOS AG

Surface Acoustic Wave Components Division P.O. Box 80 17 09, 81617 Munich, GERMANY

© EPCOS AG 2006. This brochure replaces the previous edition.

For questions on technology, prices and delivery please contact the Sales Offices of EPCOS AG or the international Representatives.

Due to technical requirements components may contain dangerous substances. For information on the type in question please also contact one of our Sales Offices.

Please read *cautions and warnings and important notes* at the end of this document.



December 20, 2006

The following applies to all products named in this publication:

- 1. Some parts of this publication contain statements about the suitability of our products for certain areas of application. These statements are based on our knowledge of typical requirements that are often placed on our products in the areas of application concerned. We nevertheless expressly point out that such statements cannot be regarded as binding statements about the suitability of our products for a particular customer application. As a rule, EPCOS is either unfamiliar with individual customer applications or less familiar with them than the customers themselves. For these reasons, it is always ultimately incumbent on the customer to check and decide whether an EPCOS product with the properties described in the product specification is suitable for use in a particular customer application.
- 2. We also point out that in individual cases, a malfunction of passive electronic components or failure before the end of their usual service life cannot be completely ruled out in the current state of the art, even if they are operated as specified. In customer applications requiring a very high level of operational safety and especially in customer applications in which the malfunction or failure of a passive electronic component could endanger human life or health (e.g. in accident prevention or life-saving systems), it must therefore be ensured by means of suitable design of the customer application or other action taken by the customer (e.g. installation of protective circuitry or redundancy) that no injury or damage is sustained by third parties in the event of malfunction or failure of a passive electronic component.
- 3. The warnings, cautions and product-specific notes must be observed.
- 4. In order to satisfy certain technical requirements, some of the products described in this publication may contain substances subject to restrictions in certain jurisdictions (e.g. because they are classed as "hazardous"). Useful information on this will be found in our Material Data Sheets on the Internet (www.epcos.com/material). Should you have any more detailed questions, please contact our sales offices.
- 5. We constantly strive to improve our products. Consequently, the products described in this publication may change from time to time. The same is true of the corresponding product specifications. Please check therefore to what extent product descriptions and specifications contained in this publication are still applicable before or when you place an order. We also reserve the right to discontinue production and delivery of products. Consequently, we cannot guarantee that all products named in this publication will always be available.
- 6. Unless otherwise agreed in individual contracts, all orders are subject to the current version of the "General Terms of Delivery for Products and Services in the Electrical Industry" published by the German Electrical and Electronics Industry Association (ZVEI).
- 7. The trade names EPCOS, CeraDiode, CSSP, PhaseCap, PhaseMod, SIFI, SIKOREL, Silver-Cap, SIMID, SIOV, SIP5D, SIP5K, TOPcap, UltraCap, WindCap are **trademarks registered or pending** in Europe and in other countries. Further information will be found on the Internet at www.epcos.com/trademarks.