

Cree® Screen Master® 4-mm Oval LED C4SMG-RJF/GJF/BJF



#### **PRODUCT DESCRIPTION**

The oval LED is specifically designed for variable-message signs and passenger-information signs. The oval-shaped radiation pattern and high luminous intensity ensure that these devices are excellent for wide-field-of-view outdoor applications where a wide viewing angle and readability in sunlight are essential.

These lamps are made with an advanced optical-grade epoxy that offers superior high-temperature and high-moisture-resistance performance in outdoor signal and sign applications. The encapsulation resin contains anti-UV material in order to reduce the effects of long-term exposure to direct sunlight.

#### **FEATURES**

- Size (mm): 4
- Color and Typical Dominant Wavelength: Red (621nm) Green(527nm) Blue(470nm)
- Luminous Intensity (mcd)
   C4SMG-RJF:(770-2130)
   C4SMG-GJF:(1520-4180)
   C4SMG-BJF:(390-1520)
- Lead Free
- RoHS Compliant

#### **APPLICATIONS**

- Electronic Signs & Signals (ESS)
- Full Color video screen
- Motorway Signs
- Variable Message Sign (VMS)
- Advertising signs
- Petrol Signs



# ABSOLUTE MAXIMUM RATINGS $(T_A = 25^{\circ}C)$

Items	Symbol	Absolute Max	kimum Rating	Unit
		Red	Blue and Green	
Forward Current	$I_{_{\rm F}}$	50 Note1	35	mA
Peak Forward Current Note2	$I_{\sf FP}$	200	100	mA
Reverse Voltage	$V_R$	5	5	V
Power Dissipation	$P_{_{D}}$	130	140	mW
Operation Temperature	$T_{opr}$	-40 ^	+95	°C
Storage Temperature	$T_{stg}$	-40 ~	+100	°C
Lead Soldering Temperature	$T_{sol}$	(3	Max. 260°C for 3 so 3 mm from the base of t	
Electrostatic Discharge Classification (MIL-STD-883E)	ESD	Class 2		

### Note:

- 1. For long term performance the drive currents between 10mA and 30mA are recommended. Please contact CREE sales representative for more information on recommended drive conditions.
- 2. Pulse width  $\leq 0.1$  msec, duty  $\leq 1/10$ .

# TYPICAL ELECTRICAL & OPTICAL CHARACTERISTICS $(T_A = 25^{\circ}C)$

Characteristics	Color	Symbol	Condition	Unit	Minimum	Typical	Maximum
Famurand Valles as	Red	$V_{_{\rm F}}$	$I_F = 20 \text{ mA}$	V		2.1	2.6
Forward Voltage	Blue/Green	$V_{\scriptscriptstyle F}$	$I_F = 20 \text{ mA}$	V		3.4	4.0
Daviewas Cumanh	Red	$I_R$	$V_R = 5 V$	μΑ			100
Reverse Current	Blue/Green	$I_R$	$V_R = 5 V$	μΑ			100
	Red	$\lambda_{_{\mathrm{D}}}$	$I_F = 20 \text{ mA}$	nm	619	621	624
Dominant Wavelength	Green	$\lambda_{_{\mathrm{D}}}$	$I_F = 20 \text{ mA}$	nm	520	527	535
	Blue	$\lambda_{_{\mathrm{D}}}$	$I_F = 20 \text{ mA}$	nm	460	470	475
	Red	$I_{v}$	$I_F = 20 \text{ mA}$	mcd	770	1400	
Luminous Intensity	Green	$I_{v}$	$I_F = 20 \text{ mA}$	mcd	1520	2800	
	Blue	$I_{v}$	$I_F = 20 \text{ mA}$	mcd	390	900	



# INTENSITY BIN LIMIT ( $I_F = 20 \text{ mA}$ )

Red: C4SMG-RJF

Bin Code	Sub- bin	Min. (mcd)	Max. (mcd)
	S1	770	852
S0	S2	852	934
50	S3	934	1017
	S4	1017	1100
	T1	1100	1205
TO	T2	1205	1310
10	T3	1310	1415
	T4	1415	1520
	U1	1520	1672
U0	U2	1672	1824
00	U3	1824	1976
	U4	1976	2130

Green: C4SMG-GJF

Bin Code	Sub- bin	Min. (mcd)	Max. (mcd)
	U1	1520	1672
U0	U2	1672	1824
00	U3	1824	1976
	U4	1976	2130
	V1	2130	2347
V0	V2	2347	2564
VU	V3	2564	2781
	V4	2781	3000
	W1	3000	3295
WO	W2	3295	3590
VVO	W3	3590	3885
	W4	3885	4180

Blue: C4SMG-BJF

Bin Code	Sub- bin	Min. (mcd)	Max. (mcd)
	Q1	390	430
00	Q2	430	470
Q0	Q3	470	510
	Q4	510	550
	R1	550	605
R0	R2	605	660
KU	R3	660	715
	R4	715	770
	S1	770	852
S0	S2	852	934
30	S3	934	1017
	S4	1017	1100
	T1	1100	1205
то	T2	1205	1310
10	T3	1310	1415
	T4	1415	1520

ullet Tolerance of measurement of luminous intensity is  $\pm 15\%$ 

# COLOR BIN LIMIT ( $I_F = 20 \text{ mA}$ )

Red

Bin Code	Min.(nm)	Max.(nm)
RB	619	624

Green

Bin Code	Min.(nm)	Max.(nm)
G7	520	525
G23	522.5	527.5
G8	525	530
G45	527.5	532.5
G9	530	535

Blue

Bin Code	Min.(nm)	Max.(nm)
В3	460	465
B23	462.5	467.5
B4	465	470
B45	467.5	472.5
B5	470	475

 $\bullet$  Tolerance of measurement of dominant wavelength is  $\pm 1~\text{nm}$ 



## **ORDER CODE TABLE\***

## C4SMG

		Luminous Int	ensity (mcd)		Dominant \	Pack-		
Color	Kit Number	Min.	Max.	Color Bin	Min. (nm)	Color Bin	Max. (nm)	age
Red	C4SMG-RJF-CS0U0BB1	770	2130	RB	619	RB	624	Bulk
Red	C4SMG-RJF-CT14QBB1	Any 4 consecutive sub-bir	ns: T1 (1100) - U2 (1824)	RB	619	RB	624	Bulk
Red	C4SMG-RJF-CT34QBB1	Any 4 consecutive sub-bir	ns: T3 (1310) - U4 (2130)	RB	619	RB	624	Bulk
Red	C4SMG-RJF-CS0U0BB2	770	2130	RB	619	RB	624	Ammo
Red	C4SMG-RJF-CT14QBB2	Any 4 consecutive sub-bir	ns: T1 (1100) - U2 (1824)	RB	619	RB	624	Ammo
Red	C4SMG-RJF-CT34QBB2	Any 4 consecutive sub-bir	ns: T3 (1310) - U4 (2130)	RB	619	RB	624	Ammo

		Luminous Intensity (mcd)		Dominant Wavelength				Pack-
Color	Kit Number	Min.	Max.	Color Bin	Min. (nm)	Color Bin	Max. (nm)	age
Green	C4SMG-GJF-CT0W0791	1100	4180	G7	520	G9	535	Bulk
Green	C4SMG-GJF-CU34Q7S1	Any 4 consecutive sub-bin	ns: U3 (1824) - V4 (3000)	Any 1 co	lor bin from	G7 (520) to G	68 (530)	Bulk
Green	C4SMG-GJF-CV14Q7S1	Any 4 consecutive sub-bins: V1 (2130) - W2 (3590)		Any 1 color bin from G7 (520) to G8 (530)				Bulk
Green	C4SMG-GJF-CV24Q8S1	Any 4 consecutive sub-bir	Any 4 consecutive sub-bins: V2 (2347) - W3 (3885)		Any 1 color bin from G8 (525) to G9 (535)			
Green	C4SMG-GJF-CT0W0792	1100	4180	G7	520	G9	535	Ammo
Green	C4SMG-GJF-CU34Q7S2	Any 4 consecutive sub-bin	ns: U3 (1824) - V4 (3000)	Any 1 co	lor bin from	G7 (520) to G	68 (530)	Ammo
Green	C4SMG-GJF-CV14Q7S2	Any 4 consecutive sub-bins: V1 (2130) - W2 (3590)		Any 1 color bin from G7 (520) to G8 (530)			68 (530)	Ammo
Green	C4SMG-GJF-CV24Q8S2	Any 4 consecutive sub-bir	ns: V2 (2347) - W3 (3885)	Any 1 co	lor bin from	G8 (525) to G	G9 (535)	Ammo



#### **ORDER CODE TABLE\***

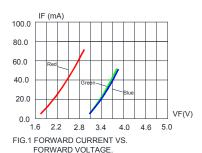
		Luminous In		Pack-				
Color	Kit Number	Min.	Max.	Color Bin	Min. (nm)	Color Bin	Max. (nm)	age
Blue	C4SMG-BJF-CQ0T0351	390	1520	В3	460	B5	475	Bulk
Blue	C4SMG-BJF-CR14Q3S1	Any 4 consecutive sub-b	oins: R1 (550) - S2 (934)	Any 1 c	olor bin from	B3 (460) to E	34 (470)	Bulk
Blue	C4SMG-BJF-CR14Q4S1	Any 4 consecutive sub-bins: R1 (550) - S2 (934)		Any 1 color bin from B4 (465) to B5 (475)				Bulk
Blue	C4SMG-BJF-CR24Q4S1	Any 4 consecutive sub-b	Any 4 consecutive sub-bins: R2 (605) - S3 (1017)		Any 1 color bin from B4 (465) to B5 (475)			
Blue	C4SMG-BJF-CQ0T0352	390	1520	В3	460	B5	475	Ammo
Blue	C4SMG-BJF-CR14Q3S2	Any 4 consecutive sub-b	oins: R1 (550) - S2 (934)	Any 1 c	olor bin from	B3 (460) to E	34 (470)	Ammo
Blue	C4SMG-BJF-CR14Q4S2	Any 4 consecutive sub-bins: R1 (550) - S2 (934)		Any 1 color bin from B4 (465) to B5 (475)			5 (475)	Ammo
Blue	C4SMG-BJF-CR24Q4S2	Any 4 consecutive sub-b	ins: R2 (605) - S3 (1017)	Any 1 c	olor bin from	B4 (465) to E	5 (475)	Ammo

#### Notes:

- 1. The above kit numbers represent order codes that include multiple intensity-bin and color-bin codes. Only one intensity-sub-bin code and one color-bin code will be shipped on each reel. Selected single intensity-bin, single color-bin codes will be orderable in certain quantities. For example, any four consecutive sub-bins from V1 to W2 mean only one intensity bin with four sub-bins of the following brightness ranges (V1-V4, V2-W1, V3-W2) will be shipped by Cree. For example, any one-color bin from G7 to G9 means only one color bin (G7 or G23 or G8 or G45 or G9) will be shipped by Cree.
- 2. Please refer to the "Cree LED Lamp Reliability Test Standards" document for reliability test conditions.
- 3. Please refer to the "Cree LED Lamp Soldering & Handling" document for information about how to use this LED product safely.



#### **GRAPHS**



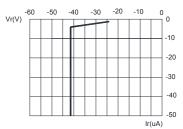
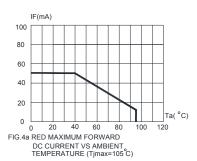


FIG.3a RED REVERSE CURRENT VS. REVERSE VOLTAGE.



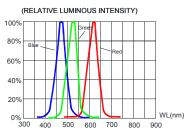


FIG.5 RELATIVE LUMINOUS INTENSITY VS. WAVELENGTH.

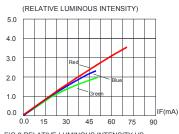


FIG.2 RELATIVE LUMINOUS INTENSITY VS. FORWARD CURRENT

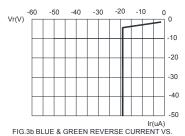


FIG.3b BLUE & GREEN REVERSE CURRENT VS. REVERSE VOLTAGE.

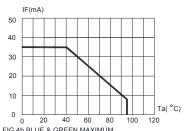


FIG.4b BLUE & GREEN MAXIMUM
FORWARD DC CURRENT VS
AMBIENT TEMPERATURE (Tjmax=105°C)

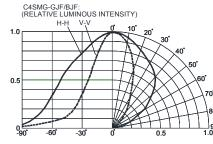


FIG.6 BLUE&GREEN FAR FIELD PATTERN

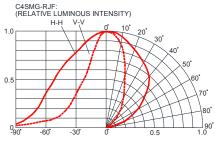


FIG.6 RED FAR FIELD PATTERN

The above data are collected from statistical figures that do not necessarily correspond to the actual parameters of each single LED. Hence, these data will be changed without further notice.

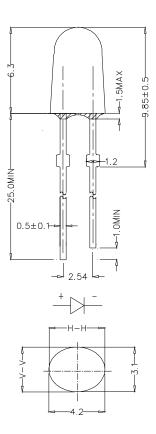


#### **MECHANICAL DIMENSIONS**

All dimensions are in mm. Tolerance is  $\pm 0.25$  mm unless otherwise noted.

An epoxy meniscus may extend about 1.5 mm down the leads.

Burr around bottom of epoxy may be 0.5 mm max.



## **NOTES**

### **Lead Frame Materials**

Ag-plated and Lead-free Solder-plated iron.

## RoHS Compliance

The levels of environmentally sensitive, persistent biologically toxic (PBT), persistent organic pollutants (POP), or otherwise restricted materials in this product are below the maximum concentration values (also referred to as the threshold limits) permitted for such substances, or are used in an exempted application, in accordance with EU Directive 2002/95/EC on the restriction of the use of certain hazardous substances in electrical and electronic equipment (RoHS), as amended through April 21, 2006.

## Vision Advisory Claim

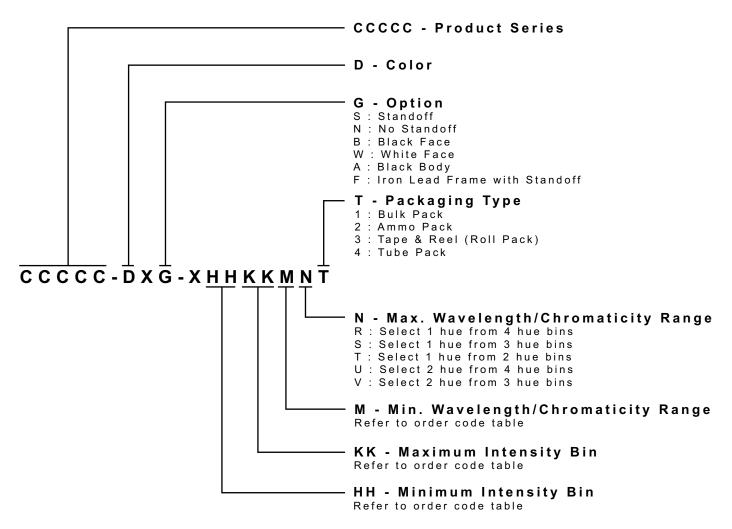
Users should be cautioned not to stare at the light of this LED product. The bright light can damage the eye.



#### KIT NUMBER SYSTEM

All dimensions in mm.Cree LED lamps are tested and sorted into performance bins. A bin is specified by ranges of color, forward voltage, and brightness. Sorted LEDs are packaged for shipping in various convenient options. Please refer to the "Cree LED Lamp Packaging Standard" document for more information about shipping and packaging options.

Cree LEDs are sold by order codes in combinations of bins called kits. Order codes are configured in the following manner:



<sup>\*</sup> Please contact our sales representative for ordering information.



### **PACKAGING**

#### **Features:**

- The LEDs are packed in cardboard boxes after packaging in normal or anti-electrostatic bags.
- Cardboard boxes will be used to protect the LEDs from mechanical shock during transportation.
- The boxes are not water resistant, and they must be kept away from water and moisture.
- The Bulk Pack types of packaging.
- Max 1000 pcs per bulk and Max 3000 pcs per ammo.

## **Bulk Pack Packaging Type:**

## **Ammo Pack Packaging Type:**

