

PRODUCT Data Sheet: EtherHelix[™] GPS

Part No. 1002857

EtherHelix Mission Critical GPS Antenna 1.575 GHz RHCP



EtherHelix™ series of Isolated Magnetic Dipole™ (IMD) GPS antennas deliver on the key needs of device designers for higher functionality and performance. EtherHelix are the world's smallest, stand-alone, circular polarized, external /internal GPS antennas. These innovative antennas provide compelling advantages for GPS enabled cell phones, navigation equipment, and other mobile devices.

TECHNOLOGY ADVANTAGES

Real-World Performance and Implementation

Antennas may look alike on the outside, but the important difference is inside. Other antennas may contain simple PiFA or monopole patch designs that interact with their surroundings, complicating component layout or changing performance with use position. Ethertronics' antennas utilize patented IMD

technology to deliver a

unique size and perfor-

High RF isolation means IMD antennas resist

detuning regardless of

standardized part can


variety of locations.

typically be placed in a

usage position. And one

mance combination.

Stays in Tune



Smallest Effective Size

IMD antennas require a smaller keep-out area for surrounding components, leading to a smaller effective size.

High Performance

IMD's high efficiency and simple design rules lower development risk and speed time-to-market without sacrificing performance. Plus, high RF selectivity eliminates the cost and space for band-pass circuitry.



KEY BENEFITS

DESIGN ADVANTAGES

Best in Class Performance–Smallest Occupied Volume

- Reduced size and weight results in simpler integration.
- High selectivity minimizes the need for additional filters.
- IP68 –UV stabilized.

High Tolerance to Frequency Shifts

• IMD's high RF isolation resists antenna de-tuning that can otherwise impair reception.

Quicker Time-to-Market

- Fewer design changes.
- Simpler implementation-no matching networks.

RoHS Compliant

• Antennas comply with appropriate RoHS Directives.

END USER ADVANTAGES

Superior Range

 Lower axial ratio results in improved signal reception, providing a better end user experience.

Exceptional Coverage

• Better coverage results in improved performance while inside buildings, cars or other areas where signal reflection occurs.

Faster Acquisition Times

Users experience faster signal acquisition for GPS readings.

SERVICE AND SUPPORT

Extensive RF Experience

• EtherHelix antennas are supported by our experienced RF engineers who have integrated hundreds of antenna designs into wireless devices.

Global Operations & Design Support

• Ethertronics' global operations encompass an integrated network of design centers that provide local customer support.

ETHERTRONICS

⁵⁵⁰¹ Oberlin Drive, Suite 100 | San Diego, CA 92121 - USA | www.ethertronics.com tel +(1) 858.550.3820 | fax +(1) 858.550.3821 | contact: info@ethertronics.com

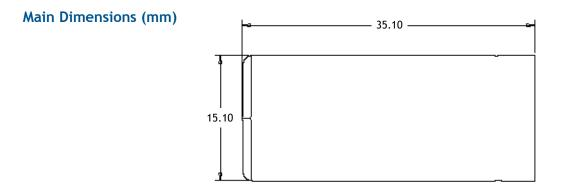
PRODUCT: Mission Critical GPS Antenna- P/N 1002857

Ethertronics' EtherHelix GPS Antenna Specifications Ethertronics produces a wide variety of standard and custom antennas to meet user needs.

Below are the typical specs for a high performance GPS application.

Electrical Specifications Typical Characteristics	GPS Antenna	1.575 GHz
	Polarization	Right Hand CP (RHCP)
	Peak Gain	-3 dB [-5 dB at Zenith]
	Beam-width	120 degrees (Axial Ratio < 3dB)
	Efficiency	27%
	Axial Ratio	< 1.5 dB at zenith
	VSWR Match	2.0:1 max
	Feed Point Impedance	50 ohms unbalanced
	Power Handling	2.0 Watt CW

Mechanical Specifications	Size	35.10+/- 0.30 mm height, 15.10+/- 0.30 mm diameter
	Connector	SMA Male
	Mechanical Rating	IP68 UV Protected
	Weight	11.8 g
	Packaging	Trays; 60 per tray - 300 per master carton

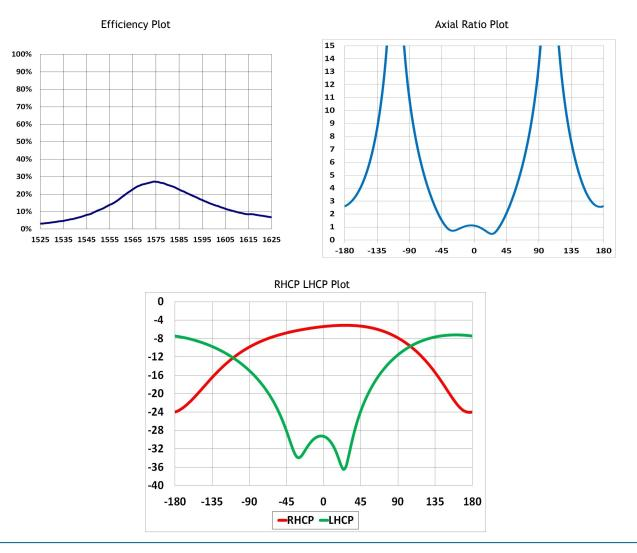


Mechanical Features

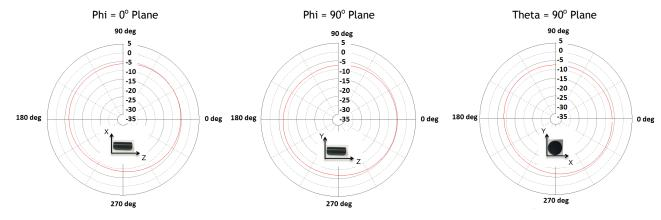
Working Temp	-40C to +85C
Working Altitude	>15K feet
Humidity	95% RH at 130°F

PRODUCT: Mission Critical GPS Antenna - P/N 1002857

Typical Efficiency, Axial and RHCP Plots



Antenna Radiation Patterns @1.575 GHz



© 2016 Ethertronics. All rights reserved. Ethertronics, the Ethertronics logo, EtherHelix, Isolated Magnetic Dipole and the iMD logo are trademarks of Ethertronics. All other trademarks are the property of their respective owners. Specifications subject to change and are dependent upon actual implementation. EtherHelix 20160616